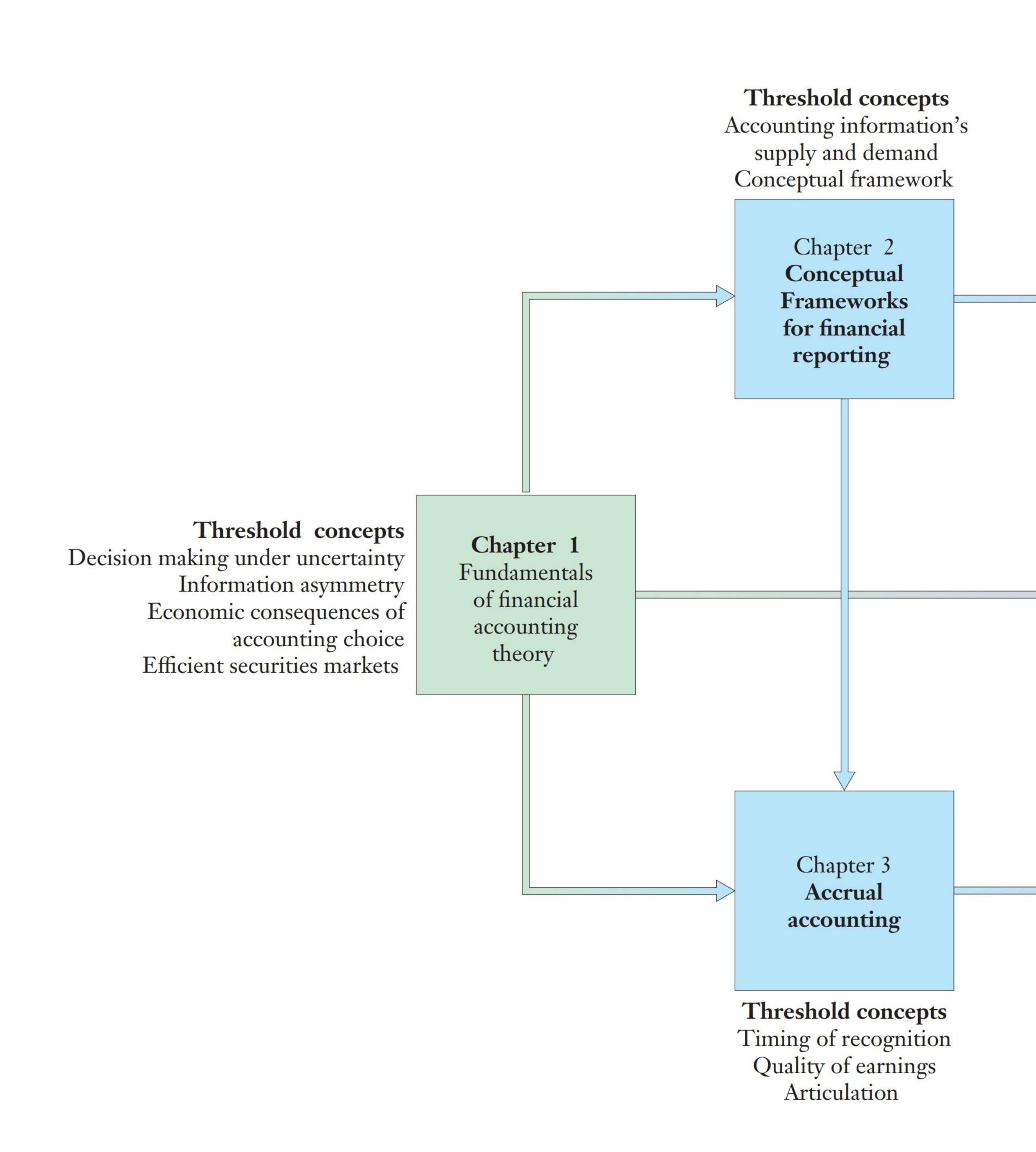
# INTERMEDIATE FOURTH EDITION ACCOUNTING

CAN LO
GEORGE
FISHER

VOLUME





### Statement of comprehensive income

Chapter 4: Revenue recognition

#### Balance sheet - assets

Chapter 5: Cash and receivables

Chapter 6: Inventories

Chapter 7: Financial assets

Chapter 8: Property, plant, and equipment

Chapter 9: Intangible assets, goodwill, mineral

resources, and government assistance

Chapter 10: Applications of fair value to

non-current assets

#### Balance sheet - liabilities

Chapter 11: Current liabilities and contingencies

Chapter 12: Non-current financial liabilities

## Balance sheet – equity Statement of equity

Chapter 13: Equities

# Special topics

Chapter 14: Complex financial instruments

Chapter 15: Earnings per share

Chapter 16: Pensions and other employee future benefits

Chapter 17: Accounting for leases

Chapter 18: Accounting for income taxes

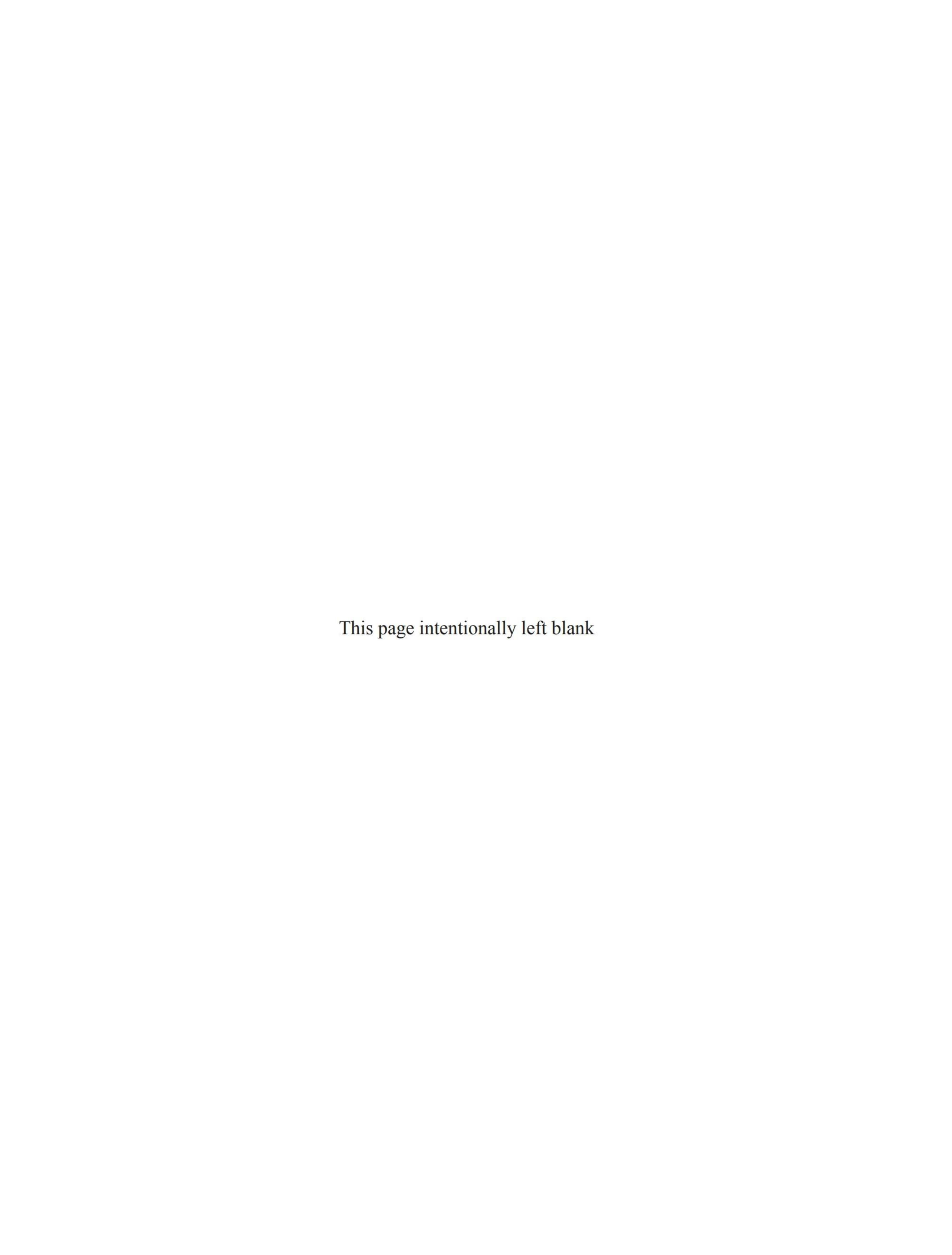
Chapter 19: Accounting changes

#### Cash flow statement

Chapter 20: Statement of cash flows

Volume II

# INTERMEDIATE FOURTH EDITION ACCOUNTING



# INTERMEDIATE FOURTH EDITION ACCOUNTING

# KIN LO University of British Columbia

GEORGE
FISHER
Douglas College

WITH CONTRIBUTIONS BY

KIM TROTTIER
Simon Fraser University

DESMOND TSANG
McGill University

VOLUME



Pearson Canada Inc., 26 Prince Andrew Place, North York, Ontario M3C 2H4.

#### Copyright © 2020, 2017 Pearson Canada Inc. All rights reserved.

Printed in the United States of America. This publication is protected by copyright, and permission should be obtained from the publisher prior to any prohibited reproduction, storage in a retrieval system, or transmission in any form or by any means, electronic, mechanical, photocopying, recording, or otherwise. For information regarding permissions, request forms, and the appropriate contacts, please contact Pearson Canada's Rights and Permissions Department by visiting www.pearson.com/ca/en/contact-us/permissions.html.

Attributions of third-party content appear on the appropriate page within the text and on page v. Cover Image: © Aerial-motion / Shutterstock.

PEARSON, and ALWAYS LEARNING are exclusive trademarks owned by Pearson Education, Inc. or its affiliates in Canada, and/or other countries.

Unless otherwise indicated herein, any third party trademarks that may appear in this work are the property of their respective owners and any references to third party trademarks, logos, or other trade dress are for demonstrative or descriptive purposes only. Such references are not intended to imply any sponsorship, endorsement, authorization, or promotion of Pearson Canada products by the owners of such marks, or any relationship between the owner and Pearson Canada or its affiliates, authors, licensees, or distributors.

If you purchased this book outside the United States or Canada, you should be aware that it has been imported without the approval of the publisher or the author.

978-0-13-482008-8

1 20

#### Library and Archives Canada Cataloguing in Publication

Lo, Kin, 1970-, author

Intermediate accounting / Kin Lo, George Fisher. — Fourth edition.

Includes index.

Contents: v. 1. Chapters 1-10 — v. 2. Chapters 11-20.

ISBN 978-0-13-482008-8 (v. 1 : softcover).—ISBN 978-0-13-482007-1 (v. 2 : softcover)

1. Accounting--Textbooks. I. Fisher, George, 1957-, author II. Title.

HF5636.L6 2019 657'.044 C2018-903284-7




#### Notice

Copyright © This publication contains copyright material of the International Financial Reporting Standards Foundation<sup>TM</sup> (Foundation). All rights reserved. Reproduced by Pearson Education Canada, Inc with the permission of the Foundation. Reproduction and use rights are strictly limited. No permission granted to third parties to reproduce or distribute and in particular:

- 1. Users of this publication acknowledge the rights of the Foundation in the Works and shall not do or omit to do any act which would or might invalidate or be inconsistent with those rights.
- 2. Users shall comply with all applicable laws (including those relating to copyright) when using this publication.
- 3. Users are permitted to use the Works for their personal use only and shall not, without prior written agreement of the Foundation have the right to license, sublicense, sell, rent, or otherwise distribute any portion of the Works to third parties.
- 4. Users and any other third parties do not have the right to reproduce, in either hard copy or electronic format, the text of any individual International Financial Reporting Standard (including International Accounting Standards) or specific document, extract or combination thereof taken from the Works for any seminar, conference, training or similar commercial event without the prior written permission of the Foundation.
- 5. Users are obliged to obtain the approval from the Foundation to produce more copies than those permitted by the fair copying provisions of the copyright legislation in the respective territory or if they intend using the Works for one of the purposes set out in paragraph 4 of this Notice.
- 6. If any user breaches any of the provisions these Terms their right to use the Works shall forthwith terminate.
- 7. For the purposes of these Terms "Works" means material which has been identified in the publication or any training materials provided in connection with it as being copyright material of the Foundation.

#### Disclaimer

The International Accounting Standards Board, the International Financial Reporting Standards Foundation, the authors, and the publishers do not accept responsibility for any loss caused by acting or refraining from acting in reliance on the material in this publication, whether such loss is caused by negligence or otherwise.



#### Kin:

In memory of my mother, who did not have the benefit of schooling, but gave me the freedom to question, unconditional support of my pursuits, and the humility to know that there is always more to learn.

#### George:

My passion for teaching has been richly rewarded by many opportunities including the privilege of co-authoring this text. I dedicate this book to my wife, Gail, and my family, friends, colleagues, and students who have encouraged me along the way.



# About the Authors

Kin Lo, PhD, FCPA, FCA is the Senior Associate Dean—Students at the Sauder School of Business, University of British Columbia. He holds the CPA Professorship in Accounting established by the Chartered Professional Accountants of British Columbia (CPABC). After receiving a Bachelor of Commerce from the University of Calgary, he articled at PricewaterhouseCoopers and subsequently earned his doctorate from the Kellogg School of Management at Northwestern University in Chicago in 1999. His research has been published in the most important accounting journals, including *The Accounting Review, Journal of Accounting Research*, and *Journal of Accounting and Economics*, and he served as an Associate Editor at the *Journal of Accounting and Economics* from 2003 to 2011.

Since joining UBC in 1999, Professor Lo has taught extensively in intermediate-level financial accounting for undergraduates, as well as master and doctoral-level courses. He has coached numerous winning teams in regional, national, and global case competitions. His outstanding teaching has been recognized by the Killam Teaching Prize. Kin has also been a visiting professor at MIT Sloan School of Management and the University of California at Irvine's Merage School of Business.

Aside from research and teaching, Kin is also active in the professional accounting community, serving on provincial and national committees and contributing as a columnist to the Institute of Chartered Accountants of British Columbia's magazine *Beyond Numbers.* From 2008 to 2011, Professor Lo was a member of the Board of Evaluators for the Chartered Accountants' national Uniform Final Evaluation (UFE). He is a member of the Academic Advisory Council for the Accounting Standards Board of Canada. In recognition of his contributions to accounting education, he was awarded Fellowship by the CPABC in 2013. Kin is also an avid sailor.


**George Fisher, MBA, CPA, CGA** is the coordinator for the accounting option in the Bachelor of Business Administration degree program offered by Douglas College. He teaches financial reporting in the College's BBA and Post-Degree programs and facilitates financial reporting courses for the Chartered Professional Accountants' Western School of Business.

Mr. Fisher has been actively involved in the development of curriculum for CPA Canada since its inception. His publications for CPA Canada include *IF1*, *Intermediate Financial Reporting 1*; *IF2*, *Intermediate Financial Reporting 2*; and *AFR*, *Advanced Financial Reporting*. Mr. Fisher previously co-led the development of the finance elective for the CPA Professional Education Program.

Mr. Fisher was associated with the Certified General Accountants for more than 15 years in several roles, including authoring the final exams for CGA Canada's Financial Accounting 3 course (Financial Accounting: Liabilities & Equities). Other publications for CGA Canada include the domestic and international versions of Financial Accounting: Assets (FA2), Financial Accounting: Consolidations and Advanced Issues (FA4), and Corporate Finance Fundamentals (FN1).

# Brief Contents

Preface		X1X	
CHAPTER 1	Fundamentals of Financial Accounting Theory	1	
CHAPTER 2	Conceptual Frameworks for Financial Reporting	26	
CHAPTER 3	Accrual Accounting	71	
CHAPTER 4	Revenue Recognition	146	
CHAPTER 5	Cash and Receivables	202	
CHAPTER 6	Inventories	250	
CHAPTER 7	PTER 7 Financial Assets		
CHAPTER 8	CHAPTER 8 Property, Plant, and Equipment		
CHAPTER 9	Intangible Assets, Goodwill, Mineral Resources, and Government Grants	407	
CHAPTER 10	Applications of Fair Value to Non-Current Assets	457	
APPENDIX A	Statement of Cash Flows		
APPENDIX B	Time Value of Money and Simple Valuation Techniques	<b>B</b> 1	
APPENDIX C	Case Solving and Comprehensive Cases	C2	
APPENDIX D Canadian Tire Corporation 2016 Consolidated Financial Statements		D2	
Glossary		G2	
Index		I2	



# Contents

Preface		xix
CHAPTER 1	Fundamentals of Financial Accounting Theory	1
	A. Uncertainty and Information Asymmetries	4
	1. Adverse selection example	5
	2. Moral hazard example	6
	3. Adverse selection and moral hazard defined	7
	4. Application of adverse selection and moral hazard to accounting	7
	5. Moral hazard in action: The financial crisis of 2008	8
	B. Desirable Characteristics of Accounting Information	0
	and Trade-Offs  C. Foonemic Consequences of Accounting Chaics and Farnings	9
	C. Economic Consequences of Accounting Choice and Earnings  Management	10
	D. Accounting and Securities Markets	11
	1. Accounting and occurrence markets	11
	2. Using information from securities markets in accounting	14
	E. Summary	14
	F. Answers to Checkpoint Questions	15
	G. Glossary	15
	H. References	16
	I. Problems	16
	J. Mini-Cases	22
CHAPTER 2	Conceptual Frameworks for Financial Reporting  A. Conceptual Frameworks for Financial Accounting as	26
	Strategies to meet Market Demands for Information	28
	Sketch of a business plan for a carmaker	28
	2. Outline of a conceptual framework for financial reporting	29
	B. Components of the IFRS Conceptual Framework	30
	1. Users and their needs	30
	<ol> <li>Objectives of financial reporting</li> <li>Qualitative characteristics</li> </ol>	31
	4. Elements of financial statements	33 35
	5. Recognition	37
	6. Measurement	37
	7. Constraints	38
	8. Assumptions	38
	9. Example for illustrating the application of the IFRS Framework	40
	10. Financial information prepared on other bases	41
	C. Other Conceptual Frameworks	41
	D. Standard Setting: Internationally and in Canada	43
	1. Standards internationally	43
	2. Standards in Canada	43
	3. Organization and authority for setting accounting and auditing	1.2.2
	standards in Canada	44
	4. Globalization of standard setting  Standards in Transition	47 50
	E. Standards in Transition  E. Appendix, Illustration of Capital Maintenance Concepts	50
	F. Appendix: Illustration of Capital Maintenance Concepts  G. Summary	50 53
	u. Julillialy	33

#### xii Contents

	H. Answers to Checkpoint Questions	53
	I. Glossary	54
	J. References	55
	K. Problems	56
	L. Mini-Cases	66
CHAPTER 3	Accrual Accounting	71
	A. Demand for Periodic Reporting and the Need for Accrual	
	Accounting	73
	B. Accrual Versus Cash Accounting	76
	C. Uncertainty and the Essential Role of Estimates in Accrual	
	Accounting  Ouglity of Fornings and Fornings Management	78
	<ul> <li>D. Quality of Earnings and Earnings Management</li> <li>E. Periodicity, Cut-Off, and Subsequent Events</li> </ul>	79 81
	1. Periodicity	81
	2. Cut-off	81
	F. Accounting Changes: Errors, Changes in Accounting Policy,	0.
	and Changes in Estimates	83
	1. Correction of errors	83
	2. Changes in accounting policy	83
	3. Changes in accounting estimates	85
	4. Illustrative example for practice	85
	5. Summary	87
	G. The Structure of Financial Reports and their Relationships	88
	Overview of financial statement presentation and interrelationships     Palance shoot (statement of financial position)	88
	<ol> <li>Balance sheet (statement of financial position)</li> <li>Statement of changes in equity</li> </ol>	91 95
	4. Statement of comprehensive income	97
	5. Statement of cash flows	98
	6. Note disclosures	100
	7. Discontinued operations and other non-current assets held for sale	100
	8. Comparative figures	101
	9. Putting it all together: An illustrative example	102
	10. A practical illustration: Canadian Tire Corporation	102
	H. Substantive Differences Between Relevant IFRS and ASPE	109
	I. Appendix: Review of the Accounting Cycle	109
	1. Journalizing	111
	<ol> <li>Posting</li> <li>Adjustments</li> </ol>	111 113
	4. Preparing the financial statements	113
	5. Journalizing closing entries	114
	6. Posting of closing entries	115
	7. Summary	115
	J. Summary	116
	K. Answers to Checkpoint Questions	117
	L. Glossary	117
	M. For Further Reading	118
	N. References	119
	O. Problems P. Mini-Cases	119 144
	1. WIIIII-Gases	144
CHAPTER 4	Revenue Recognition	146
	A. Range of Conceptual Alternatives for Revenue Recognition	148
	B. An Overview of Revenue Recognition Criteria  C. Davanus Bassanition Criteria A Mars Detailed Look	149
	C. Revenue Recognition Criteria: A More Detailed Look	151
	<ol> <li>Identify the contract</li> <li>Identify the performance obligation</li> </ol>	151 151
	3. Determine the transaction price	153
	OF POLOTITIO CHO CIGNICACCION DITO	



#### Contents xiii

155

156

	and recognition: Franchise fees	157
	D. Other Related Issues	158
	1. Expense recognition	158
	2. Contract costs	159
	3. Warranties	159
	4. Onerous contracts	160
	E. Specific Revenue Recognition Situations	160
	1. Consignment sales	160
	2. Installment sales	161
	3. Bill-and-hold arrangements	162
	F. Accounting for Long-Term Contracts	162
	Revenue recognition for cost-plus contracts     Revenue recognition for fixed price contracts	163
	2. Revenue recognition for fixed-price contracts: Application of changes in	1/2
	estimates  2. Povenue recognition for fixed price contracts. The cost to cost approach	163
	<ol> <li>Revenue recognition for fixed-price contracts: The cost-to-cost approach</li> <li>Accounting cycle for long-term contracts</li> </ol>	165
	5. Onerous contracts	167 169
	6. Revenue recognition when outcome of a contract is uncertain:	107
	Cost recovery method	171
	7. Alternative in ASPE: Completed contract method	171
	G. Risk of Earnings Overstatement in Long-Term Contracts	172
	1. Intentional overstatement: Earnings management	172
	2. Unintentional overstatement: The winner's curse	173
	H. Presentation and Disclosure	174
	1. General presentation and disclosure requirements	174
	2. Presentation and disclosure for long-term contracts	174
	I. Substantive Differences Between IFRS and ASPE	174
	J. Summary	175
	K. Answers to Checkpoint Questions	176
	L. Glossary	176
	M. References	177
	N. Problems	177
	O. Mini-Cases	196
CHAPTER 5	Cash and Receivables	202
	A. Cash and Cash Equivalents	204
	1. Inclusions in cash and cash equivalents	204
	2. Exclusions from cash and cash equivalents	204
	3. Cash held in foreign currencies	205
	4. Negative balances	206
	5. Implications for the cash flow statement	206
	B. Bank Reconciliations	206
	C. Cash Management, Internal Controls, and Fraud Prevention	208
	1. Segregation of duties	208
	2. Monitoring by staff and customers	209
	3. Implications for internal controls of other areas	209
	D. Overview of Accounting for Non-Cash Assets	211
	<ol> <li>Initial recognition and measurement: Asset or expense?</li> <li>Asset valuation on the balance sheet</li> </ol>	211
	3. Derecognition: Removal of an asset from the balance sheet	212 212
	E. Trade Receivables: Initial Classification, Recognition,	212
	and Measurement	212
	F. Subsequent Measurement of Trade Receivables: Accounting	
	for Bad Debts	214
	1. Percentage of sales method (income statement approach)	215
	2. Aging of accounts method (balance sheet approach)	216


4. Allocate the transaction price to performance obligations

6. Examples of multiple performance obligations, allocation,

5. Recognize revenue in accordance with performance



	G. Derecognition of Receivables: Collection, Write-Offs,	
	and Disposals	21
	1. Collection	21
	2. Write-offs	21
	3. Transfer of receivables (factoring)	21
	4. Transfer of receivables (securitization)	22
	H. Comprehensive Illustration of Initial Recognition, Subsequent Measurement,	
	and Derecognition of Accounts Receivable	22
	I. Non-Trade Receivables	22
	J. Accounting for Restructured Loans (from the Lender's	22
	Perspective)  V. Detential Fernings Management Using Passivables	22
	K. Potential Earnings Management Using Receivables	22
	<ol> <li>Revenue recognition policy</li> <li>Change in credit policy without change in allowance</li> </ol>	22
	3. Channel stuffing	22
	4. Change in the calculation of net realizable value	22
	5. Sale of receivables	22
	L. Practical Illustration: Canadian Tire Corporation, Limited	22
	M. Summary	22
	N. Answers to Checkpoint Questions	22
	O. Glossary	23
	P. For Further Reading	23
	Q. References	23
	R. Problems	23
	S. Mini-Cases	24
CHAPTER 6	Inventories	250
	A. Information Systems for Inventory Control	25
	1. Perpetual system	25
	2. Periodic system	25
	3. Comparison and illustration	25
	B. Initial Recognition and Measurement	25
	1. Purchased goods	25
	2. Manufactured goods	25
	3. Manufactured goods with abnormal production levels	25
	C. Subsequent Measurement and Derecognition: Cost Allocation  Between the Balance Sheet and Income Statement	25
	1. Specific identification	25 25
	2. Cost flow assumptions	25
	3. Retail inventory method	26
	D. Subsequent Measurement: Interaction of Cost Flow Assumptions	20
	and Information Systems for Inventory Control	26
	E. Subsequent Measurement: Avoiding Overvaluation of Inventories	26
	1. Meaning of "market"	26
	2. Unit of evaluation	26
	F. Accounting for Inventory Errors	26
	G. Presentation and Disclosure	27
	H. A Practical Illustration: Canadian Tire Corporation, Limited	27
	I. Potential Earnings Management Using Inventories	27
	1. Overproduction	27
	2. Including non-production costs in inventory	27
	3. Not identifying impaired or discounted items	27
	J. Summary	27
	K. Answers to Checkpoint Questions	27
	L. Glossary	27
	M. References	27
	N. Appendix: Usage of Last-In, First-Out (LIFO) in The United States	27
	1. Balance sheet effect and the LIFO reserve	27
	2. Income effect and LIFO liquidation	27
	3. Distortion of turnover ratio	27



	0. Problems	277
	P. Mini-Cases	297
HAPTER 7	Financial Assets	303
	A. Introduction	304
	B. Overview of Financial Asset Classification	306
	C. Strategic Equity Investments	307
	1. Subsidiaries	307
	2. Joint operations	309
	3. Joint ventures	310
	4. Associates	311
	D. Non-Strategic Investments	313
	1. Fair value through profit or loss (FVPL)	314
	2. Fair value through other comprehensive income (FVOCI)	316
	3. Amortized cost	316
	4. Exception for equity investments with an irrevocable election	316
	<ol> <li>Reclassifications from one category to another</li> <li>Example: A debt investment to illustrate the differences among FVPL,</li> </ol>	318
	FVOCI, and amortized cost	319
	E. Amortization of Debt Investments	322
	1. The effective interest method	322
	2. Using amortized cost in the accounting for financial assets	325
	F. Impairment of Investments in Debt	328
	G. Substantive Differences Between Relevant IFRS and ASPE	328
	H. Summary	329
	I. Answers to Checkpoint Questions	330
	J. Glossary	330
	K. References	331
	L. Problems	331
	M. Mini-Cases	346
HAPTER 8	Property, Plant, and Equipment	348
	A. Initial Recognition and Measurement	350
	1. What should an enterprise capitalize?	350
	2. How should enterprises categorize costs capitalized into property, plant, and equipment?	358
	B. Subsequent Measurement	360
	Basis of measurement: Historical cost versus current value	360
	2. Impairment	361
	3. Depreciation under the historical cost basis	361
	C. Derecognition	367
	D. Non-Monetary Transactions	370
	1. Classification of non-monetary exchanges	370
	2. Recognition of non-monetary exchanges	371
	E. Potential Earnings Management Using Property, Plant,	
	and Equipment	372
	1. Including operating expenses in PPE	372
	2. Interest capitalization	372
	3. Depreciation parameters	373
	4. Opportunistic disposals of PPE	373
	F. Presentation and Disclosure of Property, Plant, and Equipment	373
	G. Substantive Differences Between IFRS and ASPE	375
	H. Summary  Answers to Checknoint Questions	376
	I. Answers to Checkpoint Questions  Classary	376
	J. Glossary K. References	377 378
	L. Problems	378
	M. Mini-Cases	399
	III. IIIIII Ousos	377




CHAPTER 9	Intangible Assets, Goodwill, Mineral Resources, and		
	Government Grants	407	
	A. Intangible Assets—Initial Recognition and Measurement		
	1. What qualifies as an intangible asset?	409	
	2. What amounts should an enterprise capitalize as intangible assets?	41	
	B. Intangible Assets—Subsequent Measurement	41.	
	Intangible assets with indefinite useful lives     Intangible assets with finite useful lives	41.	
	<ol> <li>Intangible assets with finite useful lives</li> <li>Intangible Assets—Derecognition</li> </ol>	413 410	
	D. Goodwill	410	
	E. Presentation and Disclosure	41	
	F. Mineral Resources	419	
	1. Three phases in mineral activities: Exploration, development,		
	and extraction	419	
	2. Full cost alternative under ASPE	420	
	3. Other aspects of accounting for mineral exploration costs	427	
	4. Example to illustrate the accounting for mineral resources  G. Government Grants	423 423	
	1. How should enterprises recognize government grants—as	42.	
	equity capital or income?	423	
	2. When should enterprises recognize government grants?	424	
	3. How should enterprises present government grants?	42.	
	4. Repayment of government grants	42	
	H. Potential Earnings Management	428	
	1. Capitalization of development costs	428	
	2. Estimated useful lives of intangible assets	429	
	3. Determination of exploration success or failure  Substantive Differences Retween IERS and ASPE	429	
	<ul> <li>J. Substantive Differences Between IFRS and ASPE</li> <li>J. Summary</li> </ul>	429	
	K. Answers to Checkpoint Questions	430	
	L. Glossary	431	
	M. References	43	
	N. Problems	432	
	O. Mini-Cases	448	
CHAPTER 10	Applications of Fair Value to Non-Current Assets	457	
	A. Revaluation Model of Measuring Carrying Values Subsequent		
	to Initial Acquisition	459	
	1. Adjusting asset values for revaluation	460	
	2. Accounting for the effect of revaluation on equity	462	
	3. Adjusting depreciation in periods subsequent to revaluation	463	
	B. Impairment  1. Preliminary steps: What to test for impairment	464 463	
	2. Impairment test	46'	
	3. Recognition of impairment	470	
	4. Differences between impairment and revaluation	474	
	5. Impairment standards in ASPE	47	
	6. Economic roles of impairments	47	
	C. Investment Property	47	
	1. Definition of investment property and scope of IAS 40	47	
	2. Subsequent measurement  3. Transfers into and out of investment property	47	
	3. Transfers into and out of investment property  D. Agriculture	480 483	
	1. Definition of agricultural activity and scope of IAS 41	483	
	2. Accounting for biological assets and agricultural produce	483	
	E. Non-Current Assets Held for Sale and Discontinued Operations	48	
	F. A Practical Illustration: Canadian Tire Corporation	489	
	G. Substantive Differences Between IFRS and ASPE	49	
	H. Summary	49	



#### Contents xvii

	I. Answers to Checkpoint Questions	493
	J. Glossary	493
	K. References	494
	L. Problems	495
	M. Mini-Cases	511
APPENDIX A	Statement of Cash Flows	<b>A1</b>
APPENDIX B	Time Value of Money and Simple Valuation Techniques	B1
APPENDIX C	Case Solving and Comprehensive Cases	C2
APPENDIX D	Canadian Tire Corporation 2016 Consolidated Financial	
	Statements	D2
Glossary		G2
Index		12





# Preface

"There is too much material to learn!" is a complaint commonly heard among both students and instructors of intermediate-level financial accounting. The current environment in Canada involving multiple accounting standards certainly adds to the problem. However, this sentiment was prevalent even before the splintering of Canadian generally accepted accounting principles (GAAP) in 2011. So what is the source of the problem, and how do we best resolve it?

Regardless of one's perspective—as an instructor of intermediate accounting, as a student, or as a researcher reading and writing papers—often *the problem of too much content is an illusion*. Instead, the issue is really one of *flow*, not just of words, but of *ideas*. Why does a class, research paper, or presentation appear to cover too much, and why is it difficult to understand? Most often, it is because the ideas being presented did not flow—they were not coherent internally within the class, paper, or presentation, or not well connected with the recipients' prior knowledge and experiences.

Connecting new ideas to a person's existing knowledge and efficiently structuring those new ideas are not just reasonable notions. Modern neuroscience tells us that for ideas to be retained they need to be logically structured and presented in ways that connect with a person's prior knowledge and experiences.

# **OUR APPROACH**

How can we better establish the flow of ideas in intermediate accounting? One way is to apply more accounting theory to help explain the "why" behind accounting standards and practices. Inherently, humans are inquisitive beings who want to know not just how things work, but also why things work a particular way. When students understand "why," they are better able to find connections between different ideas and internalize those ideas with the rest of their accumulated knowledge and experiences.

This approach contrasts with that found in other intermediate accounting text-books, which present accounting topics in a fragmented way, not only between chapters but within chapters. For example, how is the conceptual framework for financial reporting connected with other ideas outside of accounting? How do the components such as qualitative characteristics relate to the elements of financial statements? Fragmented ideas are difficult to integrate into the brain, which forces students to rely on memorization tricks that work only for the short term. For example, a frequently used memory aid for the conceptual framework is a pyramid; this is a poor pedagogical tool because the concepts within the diagram are not logically connected and the pyramid shape itself has no basis in theory. In contrast, we anchor the conceptual framework on the fundamental notions of economic demand and supply.

Also different from other textbooks, we do not aim to be encyclopedic—who wants to read an encyclopedia? This textbook is designed as a learning tool for students at the intermediate level, rather than as a comprehensive reference source they might use many years in the future. Being comprehensive burdens students with details that are



not meaningful to them. At the rate at which standards are changing, books become outdated rapidly, and students should learn to refer to official sources of accounting standards such as the *CPA Canada Handbook*.

# ARE INTERMEDIATE ACCOUNTING STUDENTS READY FOR ACCOUNTING THEORY?

Most programs that offer an accounting theory course do so in the final year of their programs, with good reason—concepts in accounting theory are difficult. Thorough exploration of these concepts requires a solid grounding in accounting standards and practices and higher-level thinking skills. However, not exposing students to these concepts earlier is a mistake.

Other management (and non-management) disciplines are able to integrate theory with technical applications. For example, when finance students study investments and diversification, the capital asset pricing model is an integral component. Finance students also learn about firms' capital structure choices in the context of Modigliani and Miller's propositions, the pecking order theory, and so on. Students in operations management learn linear programming as an application of optimization theory. Relegating theory to the end of a program is an exception rather than the rule.

Accounting theory is too important to remain untouched until the end of an accounting program. This text exposes students to the fundamentals of accounting theory in the first chapter, which lays the foundation for a number of *threshold concepts* (see Meyer and Land, 2003<sup>1</sup>).

### THRESHOLD CONCEPTS

While by no means perfect, this textbook aims to better establish the flow of ideas throughout the book by covering several threshold concepts in the first three chapters. Threshold concepts in this case are the portals that connect accounting standards and practices with students' prior knowledge and experiences. As Meyer and Land suggest, these threshold concepts will help to *transform* how students think about accounting, help students to *integrate* ideas within and between chapters, and *irreversibly improve* their understanding of accounting. Introducing these concepts is not without cost, because threshold concepts will often be troublesome due to their difficulty and the potential conflict between students' existing knowledge and these new concepts.

The previous two pages of this Preface identify the threshold concepts and the layout of the chapters in both volumes of this text. Crucially, the first chapter in Volume 1 begins with the threshold concepts of *uncertainty* and *information asymmetry*. The need to make decisions under uncertainty and the presence of information asymmetries results in *economic consequences of accounting choice*. Those consequences differ depending on whether the accounting information interacts with *efficient securities markets*. These concepts open up the notion of *supply and demand for accounting information*, which forms the basis of the conceptual frameworks for financial reporting (Chapter 2). Decision making under uncertainty leads to the issues surrounding the *timing of recognition* under accrual accounting (Chapter 3), which in turn lead to the concept of *articulation* between financial statements. Accounting choices having economic consequences leads to considerations of the *quality of earnings* and the potential for earnings management (Chapter 3).

<sup>&</sup>lt;sup>1</sup> Meyer, J.H.F., and R. Land. 2003. "Threshold Concepts and Troublesome Knowledge 1: Linkages to Ways of Thinking and Practicing." In *Improving Student Learning: Ten Years On*, C. Rust (Ed.), Oxford, UK: Oxford Centre for Staff and Learning Development.



These concepts then resurface at different points in the remaining 17 chapters. For example, the concept of information asymmetry is fundamental to understanding the reasons that companies issue complex financial instruments (Chapter 14). Another example is the important role of the moral hazard form of information asymmetry in explaining why accounting standards do not permit the recognition of gains and losses from equity transactions through net income. A third example is the influence of uncertainty and executives' risk aversion on the accounting standards for pension plans, which allow the gains and losses to flow through other comprehensive income rather than net income. A fourth example is the application of information asymmetry to the accounting for leases (Chapter 17).

As an aid for students, we have put threshold concepts icons in the margin to identify when these concepts appear in the various chapters. To further clarify these icons, we include the name of the specific concept next to the icon to ensure students understand which concepts are being referenced.

## **ACCOUNTING STANDARDS AND PRACTICES**

Along with the unique approach of introducing and integrating theory through the use of threshold concepts, this text also provides thorough coverage of accounting standards and practices typically expected of an intermediate accounting course. This edition reflects recently issued standards, including IFRS 15 on revenue recognition and IFRS 16 on leases.

Following an overview of the four financial statements in Chapter 3 in Volume 1, Chapter 4 explores revenue and expense recognition to highlight the connection financial reporting has to enterprises' value-creation activities. Chapters 5 to 10 in this book then examine, in detail, issues involving the asset side of the balance sheet.

The second volume begins with coverage of the right-hand side of the balance sheet in Chapters 11 to 13. Coverage in Chapters 14 to 18 then turns to special topics that cut across different parts of the balance sheet and income statement: complex financial instruments, earnings per share, pension costs, leases, and income taxes. Chapter 19 revisits the topic of accounting changes introduced in Chapter 3. Chapter 20 examines the statement of cash flows, which integrates the various topics covered in Chapters 4 through 19.

# INTEGRATION OF IFRS

This is the first Canadian text written with International Financial Reporting Standards (IFRS) in mind throughout the development process, rather than as an afterthought. For example, we devote a separate chapter (Chapter 10) to exploring issues surrounding asset revaluation and impairment because these issues cut across different asset categories under IFRS. The complete integration of standards in the development process adds to the smooth flow of ideas in and between chapters. Another example is Chapter 10's coverage of agriculture activities, a topic covered by IFRS but not by past Canadian standards.

# **COVERAGE OF ASPE**

While this text puts emphasis on IFRS, we do not neglect Accounting Standards for Private Enterprises (ASPE). Near the end of each chapter is a table that identifies differences between IFRS and ASPE. In contrast to other textbooks, we identify only substantive differences rather than every detail. In addition to the summary table, we carefully choose to discuss certain important differences in the main body of the chapters to create opportunities for understanding the subjective nature of accounting





A-S-P-E

standards, and the advantages and disadvantages of different standards. For example, Chapter 8 discusses the different treatments of interest capitalization under IFRS and ASPE. In the end-of-chapter Problems, we have placed icons in the margin to identify questions that apply ASPE instead of IFRS.

### REFERENCE TO ACCOUNTING STANDARDS

Consistent with the threshold concepts described above, this textbook avoids treating accounting standards as written in stone and with only one interpretation. Ultimately, it is people who make accounting standards and it is important to analyze and evaluate the choices that standard setters make to understand the rationale behind the standards. Where appropriate, the chapters provide specific quotations from authoritative standards so that students begin to develop their ability to interpret the standards themselves rather than rely on the interpretations of a third party.

### INTEGRATION OF LEARNING OBJECTIVES

To enhance the flow of material, each chapter fully integrates learning objectives from beginning to end. Each chapter enumerates four to six learning objectives that the chapter covers. The end of each chapter summarizes the main points relating to each of these learning objectives. We have also organized the Problems at the end of each chapter to match the order of these learning objectives as much as possible.

#### INTEGRATION OF CPA COMPETENCIES


To ensure students are building the knowledge and skills required for the CPA designation, we have integrated the competencies outlined in the CPA Competency Map and Knowledge Supplement. Each chapter now opens with a list of CPA Competencies, related Knowledge Items, and levels that are covered in that chapter; also, a master list of all the financial reporting Competencies and Knowledge Items is available at the end of this textbook. As well, all the Problems on MyLab Accounting for *Intermediate Accounting* 4e are mapped to the Competency, Knowledge Item, and level that is being assessed. These features will allow students and faculty interested in the CPA designation to become familiar with the Competency Map and the material covered in the book.

# **CHAPTER FEATURES**

This text contains a number of features that augment the core text. We are mindful that too many "bells and whistles" only serve to distract students, so we have been selective and have included only features that reinforce student learning. The result is an uncluttered page layout in comparison to competing textbooks. We firmly believe that clean design supports clear thinking.

# **Opening Vignettes**

Each chapter opens with a short vignette of a real-world example that students will easily recognize and to which they will relate. These examples range from house-hold names such as Bank of Montreal, Bombardier, and Telus, to car shopping and Christopher Columbus. As mentioned earlier, this connection to existing knowledge and experiences is crucial to learning new concepts. Each vignette serves to motivate interesting accounting questions that are later addressed in the chapter.



# Charts and Diagrams

We have chosen to use graphics sparingly but deliberately. These graphics always serve to augment ideas in a logical way rather than to serve as memory "gimmicks" that lack meaning. For instance, it has been popular to use a triangle to organize the Conceptual Framework for financial reporting. We eschew the use of this triangle because that shape has no logical foundation or connection with the Conceptual Framework. Instead, we develop the Conceptual Framework from fundamental forces of supply and demand, so we provide a diagram that illustrates the interaction of those forces:

Outline of a conceptual framework for financial reporting Exhibit 2-2 Demand Supply Users and **Constraints** their needs **Objectives** Elements of Measure-Recognifinancial tion ment statements Qualitative characteristics Assumptions

### **Feature Boxes**

When warranted, we provide more in-depth discussions to reinforce the core message in the main body of the chapters. These discussions often take the form of alternative viewpoints or surprising research results that serve to broaden students' perspectives on the issues. Compass icons identify these feature boxes to denote the different perspectives on various issues.

# STILL WAITING...

In 1670, an incorporation under the British royal charter created "The Governor and Company of Adventurers of England trading into Hudson's Bay." The charter gave the company exclusive rights to the fur trade in the watershed flowing into Hudson Bay. The company continues to operate today as The Hudson's Bay Company. It was publicly traded until January 2006, when it was purchased by private equity firm NRDC Equity Partners. In late 2012, the company became a public company again by issuing \$365 million of shares on the Toronto Stock Exchange (ticker HBC). If investors had to wait until dissolution to find out what happened to their investments, they would have been waiting for three and a half centuries—and counting!

# **Checkpoint Questions**

At important transitional points in each chapter, we pose "Checkpoint Questions" to engage students to reflect upon what they have just read, and to review, if necessary, before proceeding to the next portion of the chapter. These questions appear



at the end of sections and there are five to ten such questions within each chapter. To encourage students to think about these questions before looking at the answers, we have placed the answers toward the end of each chapter, immediately after the chapter summary.

# **End-of-Chapter Problems**

The end of each chapter contains many questions to help students to hone their skills. This edition features new questions, covering new chapter material and IFRS standards. We choose to use a single label—Problems—for all questions. This choice follows from our focus on learning objectives. We have organized the Problems in the order of the learning objectives, and within each learning objective according to the Problem's level of difficulty (easy, medium, or difficult). This approach allows students to work on each learning objective progressively, starting with easier questions and then mastering more difficult questions on the same learning objective. This approach is much preferable to having students jump around from "exercises" to "discussion questions" to "assignments," and so on. Problems in the textbook that are marked with a globe icon are also available on MyLab Accounting. Students have endless opportunities to practise many of these questions with new data and values every time they use MyLab Accounting.

**MyLab Accounting** Make the grade with **MyLab Accounting:** The problems marked with a can be found on **MyLab Accounting.** You can practise them as often as you want, and most feature step-by-step guided instructions to help you find the right answer.

## Cases

We have included Mini-Cases that are based on, or mimic, real business scenarios. The distinguishing feature of these cases is their focus on decision making. While they are technically no more challenging than Problems, cases bring in additional real-world subjective considerations that require students to apply professional judgment.

We have also included an appendix that provides case solving tips to students, as well as three comprehensive cases that cover topics across multiple chapters. MyLab Accounting for Volume 2 also contains two capstone cases that cover many of the topics in both volumes of the textbook. These cases simulate those on professional exams that require four to five hours of an entry-level professional accountant.

# **TECHNOLOGY RESOURCES**

# **MyLab Accounting**

MyLab delivers proven results in helping individual students succeed. It provides engaging experiences that personalize, stimulate, and measure learning for each student, including a personalized study plan.

MyLab Accounting for the fourth edition of *Intermediate Accounting* includes many valuable assessments and study tools to help students practise and understand key concepts from the text. Students can practise an expanded number of select end-of-chapter questions, review key terms with glossary flashcards, and review accounting fundamentals with the online, interactive Accounting Cycle Tutorial.



MyLab Accounting can be used by itself or linked to any learning management system. To learn more about how MyLab Accounting combines proven learning applications with powerful assessment, visit www.pearson.com/mylab.

## Pearson eText

Pearson eText gives students access to their textbook anytime, anywhere. In addition to note taking, highlighting, and bookmarking, the Pearson eText offers interactive and sharing features. Instructors can share their comments or highlights, and students can add their own, creating a tight community of learners within the class.

# **Learning Solutions Managers**

Pearson's Learning Solutions Managers work with faculty and campus course designers to ensure that Pearson technology products, assessment tools, and online course materials are tailored to meet your specific needs. This highly qualified team is dedicated to helping schools take full advantage of a wide range of educational resources, by assisting in the integration of a variety of instructional materials and media formats. Your local Pearson Canada sales representative can provide you with more details on this service program.

# **SUPPLEMENTS**

These instructor supplements are available for download from a password-protected section of Pearson Canada's online catalogue (www.pearsoncanada.ca/highered). Navigate to your book's catalogue page to view a list of those supplements that are available. Speak to your local Pearson sales representative for details and access.

- Instructor's Solutions Manual. Created by Kin Lo and George Fisher, this resource provides complete, detailed, worked-out solutions for all the Problems in the textbook.
- Instructor's Resource Manual. The Instructor's Resource Manual features additional resources and recommendations to help you get the most out of this text-book for your course.
- **Computerized Test Bank.** Pearson's computerized test banks allow instructors to filter and select questions to create quizzes, tests, or homework. Instructors can revise questions or add their own, and may be able to choose print or online options. These questions are also available in Microsoft Word format.
- **PowerPoint**<sup>®</sup> **Presentations.** Approximately 30–40 PowerPoint<sup>®</sup> slides, organized by learning objective, accompany each chapter of the textbook.
- Image Library. The Image Library provides access to many of the images, figures, and tables in the textbook, organized by chapter for convenience. These images can easily be imported into Microsoft PowerPoint® to create new presentations or to add to existing ones.



# **ACKNOWLEDGMENTS**


During the development of this book, we obtained many helpful and invaluable suggestions and comments from colleagues across the country. We sincerely thank the following instructors who took the time and effort to provide thoughtful and meaningful reviews during the development of this fourth edition:

Ann-Marie Cederholm, Capilano University
Kathy Falk, University of Toronto Mississauga
Jing Lu, University of Guelph
Kelsie McKay, Georgian College
Jean Pai, University of Manitoba
Dal Pirot, MacEwan University
Zvi Singer, HEC Montreal
Barbara Wyntjes, University of British Columbia

Thanks also go to Desmond Tsang of McGill University and Zvi Singer of HEC Montreal for their hard work in creating many of the end-of-chapter Mini-Cases, and to Kim Trottier of Simon Fraser University and Trevor Hagyard of Concordia University for their creative and challenging Comprehensive Cases.

We would also like to acknowledge the assistance of the many members of the team at Pearson Canada who were involved throughout the writing and production process: Megan Farrell and Keara Emmett, Acquisitions Editors; Nicole Mellow, Program Manager; Anita Smale, Developmental Editor; Sarah Gallagher, Project Manager; Tania Andrabi, Production Editor; Laura Neves, Copy Editor; and Spencer Snell, Marketing Manager.

Kin Lo George Fisher



# CHAPTER 1 Fundamentals of Financial Accounting

# Theory

#### **CPA** competencies addressed in this chapter:

- Evaluates financial reporting needs (Level B)
- Evaluates the appropriateness of the basis of financial reporting (Level B)
- Evaluates reporting processes to support reliable financial reporting (Level B)
- Develops or evaluates appropriate accounting policies and procedures (Level B)

A sailboat leaves port with its skipper and crew for a weekend cruise along the coast. During the trip, the sailors harness the wind, cope with waves, navigate around rocks and shallows, and avoid collisions with other vessels. However, before departure, they must familiarize themselves with how to operate all of the equipment onboard. And even before that, they must have a good understanding of the theory of sailing: the Bernoulli principle (lift from the airfoil effect that allows birds and planes to fly), drag, gravity, buoyancy, compass directions, theory of tides and tidal currents, ocean currents, and how all of these factors potentially affect the boat and its motion. These three stages, in chronological order, can be labelled as theory, instrument, and application.

Understanding accounting involves these same three stages. The actual practice of accounting is just the last step in the process—the application of accounting standards and the accounting framework to the situation at hand, in conjunction with the use of professional judgment. Before you can practise accounting, you need to thoroughly understand the *instrument* that you are using: the set of accounting standards and the framework that underlies those standards. But first of all, it is essential that you understand the *theory* behind why the accounting standards are the way they are so that you will be able to apply your judgment while using those standards to different circumstances that you face.

This chapter looks at the fundamental concepts in accounting theory, such as uncertainty, information asymmetry, and the demand and supply of information. This theory leads to Chapters 2 and 3, which discuss the conceptual framework and accrual accounting principles that underlie more specific accounting standards. The remainder of this book and Volume 2 (Chapters 11–20) cover the specific accounting standards and their application.

Theory		Instrument		Application
Sailing	Lift, drag, gravity, buoyancy, compass directions, tides, and currents	General structure of sailboats	Components specific to the vessel	Sailing, navigating, avoiding collisions
Accounting	Uncertainty, information asymmetry, demand and supply	Conceptual framework, general principles	Specific accounting standards	Accounting for specific balances and transactions
Textbook structure	Chapter 1	Chapter 2 Chapter 3	Chapters 4 to 20	Introductory level accounting



#### LEARNING OBJECTIVES

After studying this chapter, you should be able to:

- L.O. 1-1. Explain the sources of demand and supply of accounting information.
- L.O. 1-2. Apply concepts of information asymmetry, adverse selection, and moral hazard to a variety of accounting, management, and related situations.
- L.O. 1-3. Describe the qualitative characteristics of accounting information that help to alleviate adverse selection and moral hazard.
- L.O. 1-4. Evaluate whether and what type of earnings management is more likely in a particular circumstance.
- L.O. 1-5. Explain how accounting information interacts with securities markets.